# **ONLINE**MEETING GUIDE



#### **GETTING STARTED**

If you choose to participate online you will be able to view a live webcast of the meeting, ask the Directors questions online and submit your votes in real time. To participate online visit https://meetnow.global/au on your smartphone, tablet or computer. You will need the latest versions of Chrome, Safari, Edge or Firefox. Please ensure your browser is compatible.

# TO LOG IN, YOU MUST HAVE THE FOLLOWING INFORMATION:

#### **Australian Residents**

SRN or HIN and postcode of your registered address.

#### **Overseas Residents**

SRN or HIN and country of your registered address.

#### **Appointed Proxies**

Please contact Computershare Investor Services on +61 3 9415 4024 to request your unique email invitation link prior to the meeting day.

#### PARTICIPATING AT THE MEETING

To participate in the online meeting, visit https://meetnow.global/au.

Then enter the company name in the 'Search for meeting' field. Select and click on the displayed meeting.

# Search for meeting Please enter Company or Meeting Name. Enter 3 or more characters. e.g. Computershare Or select the country where the company is based. Australia

### To register as a shareholder

Select 'Shareholder', enter your SRN or HIN and select your country. If Australia, also enter your postcode.

Shareholder	Invitation	Guest
	older or an appointed cor enter the required deta	
SRN/HIN (1	1	
eg. X1234	567890	
Country		
Australia		~
Post Code		
eg. 0123		
	SIGN IN	

# ○ To register as a proxyholder

To access the meeting click on the link in the invitation e-mail sent to you. Or select 'Invitation' and enter your invite code provided in the e-mail.

	Guest
an email invitation for er your invite code bel	
rite code. e.g. G-ABCDEFG	G or ABCD
SIGN IN	
	er your invite code bel

# ∩r To register as a guest

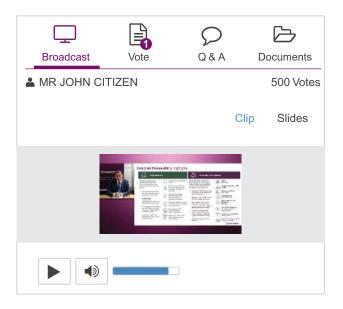
Select 'Guest' and enter your details.

Shareholder	Invitation	Guest
If you would like to a	attend the meeting as a G your details below.	Guest please provide
First Name *		
Last Name *		
Email		
Company Na	ne	
	SIGN IN	
	SIGN IN	



Broadcast

The webcast will appear automatically once the meeting has started. If the webcast does not start automatically press the play button and ensure the audio on your computer or device is turned on.



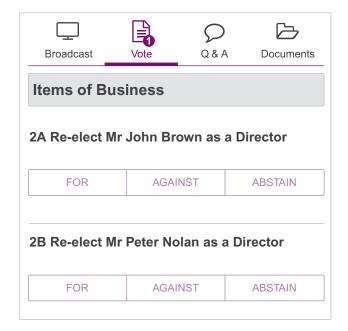


Vote

When the Chair declares the poll open, select the 'Vote' icon and the voting options will appear on your screen.

To vote, select your voting direction. A tick will appear to confirm receipt of your vote.

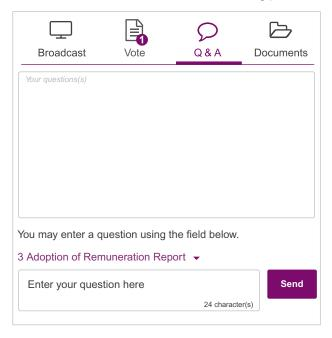
To change your vote, select 'Click here to change your vote' and press a different option to override.





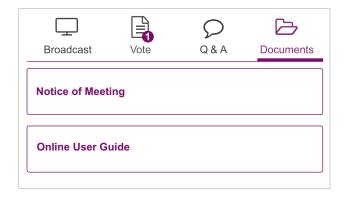
To ask a question select the 'Q & A' icon, select the topic your question relates to. Type your question into the chat box at the bottom of the screen and press 'Send'.

To ask a verbal question, follow the instructions on the virtual meeting platform.





To view meeting documents select the 'Documents' icon and choose the document you wish to view.



#### FOR ASSISTANCE